Hexagonal Thinking India Review Game





Terms of Use

thank you!

Thank you for your purchase and support. Your satisfaction and positive feedback is the greatest compliment you can offer me! I appreciate your business and I hope you and your students enjoy using my resources. Please take a moment to review my terms of use.

Permitted

- ☐ Please use this resource for your own classroom. Make all the copies you need for your students.
- ☐ Upload to a LMS that restricts access to only your students like Google Drive, Google Classroom, OneDrive, Edmodo, Canvas, and Schoology.
- ☐ Tell your friends where you purchased this resource.

<u>Not Permitted</u>

- ☐ Please do not give this resource to another teacher or sell it to anyone else like Course Hero.
- ☐ Do not save it to a common drive where other teachers have access to it.
- ☐ Do not share the resource in any online groups.
- ☐ Do not take it apart and resell it.
- ☐ Do not use it in an online course like Outschool where you profit off of my work.

©2022, Social Studies Success, LLC. All rights reserved. Social Studies Success is a trademark of Social Studies Success, LLC. Failure to comply is a copyright infringement and a violation of the Digital Millennium Copyright Act (DMCA). Clipart and elements found in this PDF are copyrighted and cannot be extracted and used outside of this file without permission or license. All images are taken from public domain, licensed and purchased from Shutterstock, Adobe Stock Images, Dreamstime Stock Images, or these talented artists. This includes images taken by employees of various US Government agencies; images published prior to 1923; or images that have otherwise been released to public domain. Custom photography by Dawn Viñas. Doodle notes is a trademarked term used with permission. Please visit doodlenotes.org for more information.



Clys Art and Forts









Teacher Directions

Hexagonal thinking is a great tool to help students review relationships between events and connections over time. The 6-sided hexagon shapes allow students to build deeper connections and make conceptual thinking visible. The discussion between students as they play with the resource can also help cement ideas and understandings of key events.

Prior to using the game with your students, read the directions and decide if you want students to glue down the shapes onto paper or to annotate using post-it notes. If you choose to glue down the shapes, you will need 1 set of game pieces for every group throughout the day. If you want to annotate with post-it notes, you can make fewer copies, but I would recommend that you laminate the hexagon shapes prior to class. I have left one page blank as an extra template.


Directions:

1. Introduce the students to the game by modeling how to rearrange the hexagon shapes to show relationships between people, places, events, dates, and key vocabulary terms.




Teacher Directions

2. Challenge your students to arrange the shapes showing these relationships between people, places, events, dates, and key vocabulary terms. To make it into a game format, you can award points for the number of connections students can make between shapes. Each side of the hexagon is worth 1 point. The more connections students can make between shapes, the more points they earn. (Images are from another set).




This combination will not earn very many points. It is linear and only has 3 connections: 1607 to Jamestown, Jamestown to cash crops and cash crops to tobacco. Only 3 points would be earned.

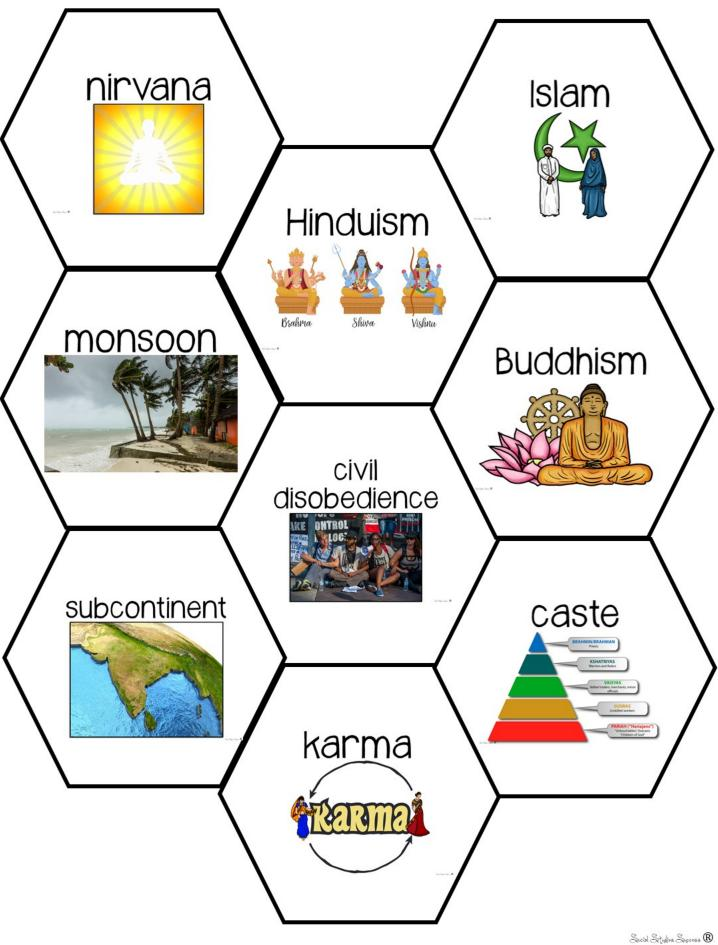


Encourage students to use as many sides of the hexagon as they can. This combination would earn more points: 1607 to Jamestown and to English, Jamestown to cash crops and English, cash crops to tobacco, slavery, Jamestown, and the plantation system.

 Encourage students to annotate their thinking, either by gluing the shapes down on paper and writing next to each cluster of shapes – or – by using post-it notes to annotate their connections.




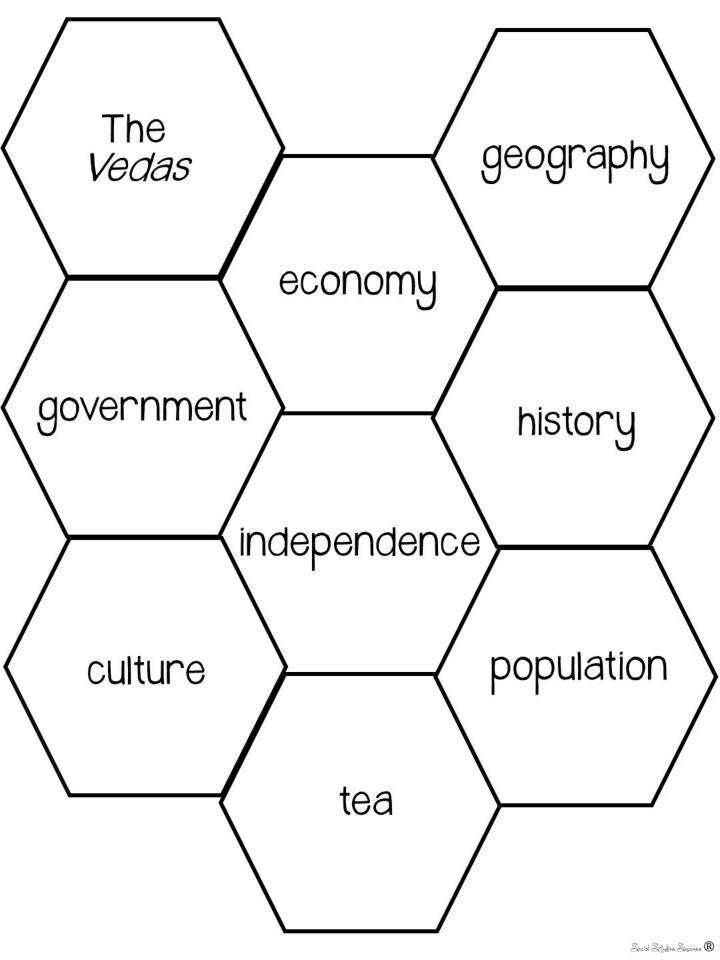


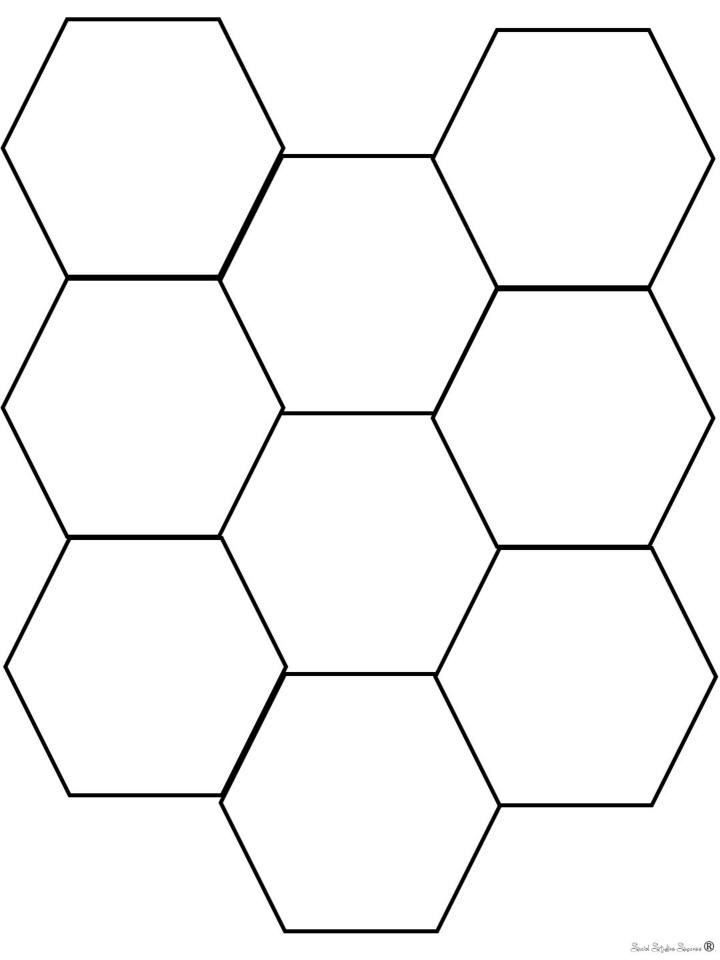














Wart more!!!



the lesson and want others like it?

World Cultures Texas History US History







Click on a link to explore more exciting lessons.



Do you want to learn more engaging strategies for Social Studies? Are you interested in techniques for classroom discussion? Need tips for struggling readers or writers? Intimidated by all the vocabulary necessary for teaching Social Studies? Need ideas for using anchor charts in your classroom? Take an online on-demand PD course from me! Find out more here.

I love connecting and sharing ideas with teachers! You can find me on social media and through my website.



www.pinterest.com/SSSuccess/



https://twitter.com/@SSSuccess1



https://www.facebook.com/SocialStudiesSuccess/



https://www.instagram.com/social_studies_success/



www.SocialStudiesSuccess.com



SocialStudiesSuccess1@gmail.com



What do I believe about Social Studies instruction?

- ✓ Students need to be engaged to learn.
 - -Schlechty's Design Qualities of engagement
- ✓ History can be fun and rigorous at the same time.
 - -Bower's Bring Learning Alive!
- ✓ All students can learn we just need to support them in different ways.
 - -Seidlitz's Seven Steps
- ✓ Kids need to continuously review content through games and engaging activities.
 - -Himmele's Total Participation Techniques
- ✓ Writing is essential for learning, not just assessment.
 - -Daniels' Content Area Writing
- ✓ Vocabulary instruction must be intentional and engaging.
 - -Marzano Academic Vocabulary
- ✓ History should not be trivial pursuit dig deeper and teach with essential questions and enduring understandings.
 - -Wiggins & McTighe Essential Questions
- ✓ Students are social purposeful talk is crucial to learning.
 - -Walsh Quality Questioning
- ✓ Students need to read in Social Studies reading informational text cannot be mastered without constant practice.
 - -Kinsella's Considerate Text
- ✓ "Soft skills" of collaboration, communication, critical thinking, and creativity are essential to future success in the job market.
 - -Muir Reasons Millennials Get Fired
- ✓ Everyone's story needs to be told we have a great responsibility for helping students see patterns in history across time. Teachers should not be afraid to teach the "hard history".

-Dawn



Dawn Viñas has served in education for over a quarter of a century.

a century. Dawn earned her Master's degree in Curriculum and Instruction from Texas A&M University. In her education journey, she was shaped by her various roles as a classroom teacher, instructional coach, curriculum coordinator, professional development trainer, university professor, and

for over 20 years to more than 10,000 teachers from Alaska to Florida. In 2015, Dawn started Social Studies Success[®] with the mission to revolutionize

teacher-author. Dawn has provided Social Studies

professional development

social studies instruction.
With a goal of improving

instruction, Dawn is currently providing

consulting, classroom resources, and professional development services to several school districts across the state of

question or would you like to purchase a license for your district? You can

Texas. Do you have a

reach Dawn <u>here.</u>

